HANDLING LODGE FINANCES & REPORTS

A Guide for BMWED Lodge Officers



A Joint Guide by the BMWED Secretary Treasurer's Department and BMWED Education Department



Foreword



Part of the new series of *Guides* for our BMWED Lodge officers, *Handling Lodge Finances & Reports* will give our Lodge Secretary-Treasurers, Presidents, Audit Committees, and all our members a task-focused resource they can use to understand and fulfill their responsibilities in this critical work.

The content of this *Guide* condenses material previously found in the BMWED Secretary-Treasurer's Manual, offering our members a more accessible tool they can put to use in figuring out how to handle Lodge financial transactions, necessary reports, and potential audits.

When in doubt, our Lodge officers should know they have a team of experts within our union on their side, dedicated to supporting them and ensuring our Lodge officers are set up for success in what we do, together.

Any inquiries regarding the roles and tasks laid out in this *Guide* should be directed to our BMWED Secretary-Treasurer's Department or our BMWED Field Auditors. Their contact information can be found at

https://www.bmwe.org/directory.



Burlington System Division Lodge 42, Chicago, IL, 2012

Notes on Revision

Initial Version	January 1, 2024

Proponency

BMWED Secretary-Treasurer's Department Dale Bogart, BMWED Secretary-Treasurer

Edits or Changes should be addressed to:

BMWED Education Department

education@bmwe.org

Approved for Unrestricted Release

Table of Contents

Getting Started	5
Gathering Your Tools	6
So, What's My Job Here?	10
Who Else Can Help?	11
Quarterly Audit Reports	13
Lodge Accounts	23
BMWED Audits	24
LM Reports or DOL Audits	25
Lodge Financial Records	26
How Long Do I Keep Financial Records?	27
Paying BMWED Members	28
Using Form ES-1	29
Spending Lodge Money	31
Other Items	32
Notes	33

Appendices

Form F-32	Quarterly Audit Report
Form ES-1	Statement of Expenses and Salary

Getting Started


This *Guide* does not replace the governing documents which guide our union. While using this *Guide*, understand it supplements our BMWED Bylaws, your System Division's or Federation's bylaws, our IBT Constitution, and our BMWE/IBT Merger Agreement. The intent of this *Guide* is to offer you a useful tool that makes the information in our governing documents more accessible for day-to-day work at the Lodge level.

This *Guide* works with others as a "toolbox" our Lodge officers can use. We learn by doing, and by focusing on tasks, not titles. At the Lodge level, our officers may lend each other a hand or hold more than one job within their Lodge. Whether you are holding a Lodge election, managing a Quarterly Audit Report, or building a meeting Agenda, we will have a *Guide* for that.

Remember! You are not alone in doing union work! Never hesitate to reach out to your sisters or brothers for assistance in finding out how you can act to build on the work that sustains our collective strength. We work together, we learn together, we stand together.

As we all learn by doing, it is essential that you take charge of your role and responsibilities. Find ways you can act in line with our overall mission and values. Where you need pointers or to understand our legal obligations, reach out to your elected leaders. As a Lodge officer, it's up to you to **DO** work that makes a positive impact on your Lodge and for your fellow members. It is important to know that your action matters! You are the leading edge of our strength as a union.

Know your agreement. Know our Bylaws and understand what we are here to accomplish together. Then, refer to this *Guide* as you find ways to **ACT** within your Lodge.



BURNOR System Federation Vice Chairman Josh Merrier at an action in KC, May 2022

Register for Member Access to our BMWED Website!

bmwe.org/account.aspx

- Find information
- Order Material
- Submit Reports
- Review Records

As a Lodge officer, you will do a more effective job, and your job will be easier, if you have all the tools for the work at hand.

While our union has its roots in the 19th century, we work and act in the 21st century! We now use online platforms and technology to be more agile and reduce unnecessary costs to our members.



Image capture of https://www.bmwe.org from November 17, 2024

All BMWED members have access to special online tools and resources, if they register. Lodge Presidents, Vice Presidents, and Secretary-Treasurers can also access unique and important tools for reviewing or submitting reports, ordering supplies, notifying their Lodges about meetings, and more.

Creating a Member account at <u>bmwe.org</u> requires a personal e-mail address (**not a railroad-provided account**). You can create a free e-mail address for yourself with Gmail, Yahoo, Outlook (Hotmail) or other services.

BMWED)-IBT	
Members	Welcome BMWED MEMBER	
Арр	B Change My Password	
Home	ធ My Membership Info	
Lodges/Members	B My Contact Info	
Louges/Members	■ My Payment History	
Logout	In My Lodge Officers	
	B My System Officers	
	🛚 My Web Messages	

With your Member access account set up, you can access the part of our bmwe.org website shown above.

Here you can review personal information, update your own contact data with our union (your phone number, mailing address, or email) and find information about your own Lodge officers, your System Division or Federation officers, and other information.

Our Lodges should encourage all our members to sign up for this access. It's quick, easy, and helps our members stay informed.

As a Lodge President, VP, or Secretary-Treasurer, more tools are available to you by clicking the Lodges/Members link in the left-hand column.



Tools available to our Lodge officers on bmwe.org!

Form Downloads

Member Search

Lodge Officers

Order Labels/Cards

Order Supplies

Picket Locations

Print Labels/Cards

Quicken

Submit Election Results

🛛 Training

Find digital, printable copies of common Forms like the ES-1.


If your Lodge uses Quicken Deluxe (not required) you can download your Lodges .qdf file for keep track of lodge finances.

Find additional Training resources on OLMS reports, officer manuals, using Quicken for Lodge finances, and the BMWED voting system (an electronic system for use at Conventions).

Other tools available here are covered in separate *Guides*. To learn more about ordering or printing meeting cards, updating Lodge Picket locations, submitting election results, or other tasks you can perform from this site, refer to the appropriate *Guide*!

For additional guidance on using these tools, reach out to your BMWED Field Auditors or look for an Ed. Dept. training event!

While online tools will help you perform your work, it's important to remember that they do not replace our governing documents. You should always have these accessible for your Lodge's business!



For conducting any Lodge business, you should always have access to:

- Our BMWED Bylaws
- Our BMWED Ritual
- Your System Division or Federation Bylaws
- Your Lodge's Rules
- Your Lodge's Meeting Minutes
- Your Lodge's Committee Reports
- Financial Records and Reports
- Bank Statements

You may also want to refer to:

- Functions and Structure of the BMWED
- BMWED Lodge Elections Guide
- BMWED Secretary-Treasurer
 Instructional Video
 Collection
- BMWED Ritual and Parliamentary Motions Guide
- BMWE/IBT Merger Agreement
- IBT Constitution
- BMWED ACTS! Guide

Find these at bmwe.org/library!

So, What's My Job Here?

Article XVIII of our BMWED Bylaws establishes how our Local Lodges are governed. As a BMWED Local Lodge officer, you should take time to read and understand the provisions within our Bylaws and in Article XVIII.

The Lodge *Secretary-Treasurer* is the responsible officer for many of the tasks laid out in this *Guide*. A full description of the Secretary-Treasurer's responsibilities is provided in Article XVIII of our Bylaws. These responsibilities include:



- Maintaining the Lodge's accounts. The Secretary-Treasurer keeps track of payments, deposits, investments, interest earned, and keeps their Lodge informed on their accounts at least every quarter.
- **Receiving all official letters,** requests, or notifications to the Lodge. This includes bank statements, bills, or checks.
- Sending out all official letters, remittances, reports, or other financial correspondence from the Lodge.
- Keeping accurate records of Lodge finances. This includes complying with all laws regarding how long such records must be kept.
- *Filing necessary reports* from the Lodge, like the Quarterly Audit Reports.
- Properly transferring all records, accounts, property, and other Lodge files to successors.

The Secretary-Treasurer may be supported by the *Recording Secretary* for Lodge records and minutes, if the Lodge didn't combine those offices. The *Auditing Committee* reviews and approves Quarterly Audit Reports and examines financial records with the Secretary-Treasurer, and the *Lodge President* oversees the Lodge's legal obligations and ensures all this work is done in the event the Secretary-Treasurer is unable or needs assistance.

Who Else Can Help?

Your **BMWED Secretary-Treasurer's Department** has

subject matter experts that can help you understand the work you need to get done at the Local Lodge level. You can get guidance and assistance on how to properly prepare reports, navigate issues with adding, changing, or removing signatories to your Lodge's bank account, opening or closing Lodge accounts, navigating audits, and learning how all this work fits together for our union.

Your *System Division or Federation* also has a Secretary-Treasurer and may have support staff to deal with administrative issues. Reaching out to your System Division or Federation can help you in nearly every task you perform. Contact your *General Chairperson* for more guidance.

Within the Secretary-Treasurer's Department, our **BMWED Field Auditors** are your greatest allies when it comes to ensuring your required Lodge records are properly maintained. Whether it's a Quarterly Audit Report, a Department of Labor LM report, or understanding what to do with your day-to-day responsibilities, your Field Auditors are on your side!

The **BMWED Education Department** works with all parts of our union to build tools we can use to sharpen our skills and teach one another. *Guides* like this one, online or in-person training, or specialized tools are all available by reaching out to your Education Department.

- **Bank Accounts**
- Membership Services
- Check-Off Reports
 - Payments or Reimbursements to Lodge members
- Status Updates
- Lodge Rosters
- Member Dues Issues or Refunds
- Audit Reports
- LM Reports
- Reconciling Bank Statements
- General Support
- Training Tools and Support

Who Else Can Help?

Your **BMWED Field Auditors**, members just like you, can help you figure out issues with your financial records. They can also give you and your Lodge pointers on many aspects of your work with both Lodge finances and other tasks performed by our Secretary-Treasurers!



jcorley@bmwe.org

If you have questions on your Quarterly Audit Report, receive a letter from the Department of Labor, need guidance on Lodge bank accounts, or even tips on putting together Lodge meeting cards, reach out to your Field Auditors.

They're here to help you succeed!

BROTHERHOOD OF MAINTENANC QUARTERLY A						
System Div. or Fed	Lodge No					
UR LAWS REQUIRE that the President of the Lodge shall see that a correct audit of th (30) days after the end of each quarter. If necessary, they may employ the services of be paid from the Local Lodge funds.						
LINE ASSETS AND LIABILITIES QUARTER BEGINNING QUARTER E						
Money on Hand and in banks	5	5				
2. Loans and Notes Receivable						
3. Other Investments						
4. Other Assets						
5. TOTAL ASSETS (Add lines I through 4)	5	5				
LIABILITIES						
6	5	5				
7						
8. TOTAL LIABILITIES	5	5				

Per our Bylaws, your *Auditing Committee* has a responsibility to review the Lodge's financial affairs no later than thirty (30) days after the end of each fiscal quarter.

For the BMWED, the fiscal year begins on April 1 and ends March 31 of the following year (*Bylaws Article I, Section 12*). As an example, fiscal quarters the 2023 fiscal year for BMWED would be:

1 st Quarter	– April 1 through June 30, 2023
2 nd Quarter	- July 1 through September 30, 2023
3 rd Quarter	- October 1 through December 31, 2023
4 th Quarter	- January 1 through March 31, 2024

So, your Auditing Committee should meet at least 4 times per year, likely in July, October, January, and April, to go over your records for the previous quarter and ensure your books are accurate. The Committee would then sign off on the Quarterly Audit Report that the Secretary-Treasurer prepares.

Often, the Secretary-Treasurer will complete the Quarterly Audit Report themselves, sending copies of each report to National Division and to their General Chairperson. The Secretary-Treasurer will provide the report to the Lodge at the next meeting for their review and approval by the Auditing Committee.

What's the Point of an Auditing Committee?

A more engaged, stronger, more informed local Lodge!

A properly formed Auditing Committee is composed of at least three (3) members of the Lodge and will include an Auditing Committee Chairperson. The purpose for this Auditing Committee is to maintain accountability and transparency in how the Lodge conducts its financial business. By having active members responsible for reviewing Lodge finances and approving the work of the Secretary-Treasurer, Lodges can stay on top of their accounts, better understand what resources they have available, and prevent rumor or misinformation from hurting their ability to effectively act as a Lodge.

The Auditing Committee has become a "paper" job in some Lodges, where these offices are filled simply for the purpose of keeping a full roster of officers as the Auditing Committee officers perform no real work. While the Lodge President maintains the authority to oversee Lodge business within our Bylaws, Article XVIII specifies their responsibility to ensure that correct Lodge-level audits are performed. An actively engaged Auditing Committee helps keep members involved, prevents the "grapevine" from spreading misinformation about Lodge business or finances, and strengthens our union!

In filling these Lodge offices, keep in mind that it makes no sense to have a Secretary-Treasurer also be a member of the Auditing Committee, since they would effectively be auditing their own work. The intent is for Lodge members to support one another and double-check any issues that could cause problems later while conducting Lodge business or navigating possible government audits.

Completing the Quarterly Audit Report

What you will need:

- Copies of Form F-32 (the Quarterly Audit Report).
- Copies of your Lodge's bank statements (for all Lodge accounts).
- Copies of your local Lodge minutes.
- If necessary and available, copies of receipts and/or voided checks or check stubs for all Lodge disbursements (spending).

While the Quarterly Audit Report form looks pretty intimidating, it's really just a tool to ensure that your financial records are accurate and up to date with what's actually going on in your accounts.

While Form F-32 has a lot of different places to put information, most Lodges will not need to fill every blank space, as many of the fields apply only for certain types of transactions, receipts, or disbursements that are no longer handled too often at the Lodge level. The Quarterly Audit Report has space to record things like dues remittances to National Division or to your System Division or Federation, places to record on-hand dues receipt forms, and so on, but many of these jobs are now handled at your System Division, Federation, or National level.

Take a look at the example Quarterly Audit Report on the next page for guidance on what should be included in your completed reports.

BROTHERHOOD OF MAINTENANCE OF WAY EMPLOYES DIVISION

* Sample *

QUARTERLY AUDIT REPORT

System Div. or Fed.	CRSF-NP	
~ j ======		

Lodge No.____

1604

OUR LAWS REQUIRE that the President of the Lodge shall see that a correct audit of the Secretary-Treasurer's books is made by the Auditing Committee not later than thirty (30) days after the end of each quarter. If necessary, they may employ the services of a competent auditor to assist them in making such audit, the expense thereby incurred to be paid from the Local Lodge funds.

LINE ASSETS AND LIABILITIES	_	QUARTER BEGIN	UNG	QU	ARTER ENDIN	16
NO. ASSETS Checking & Course & CO	3	5 21, 879	15	s 21	904	64
5 5		al, arr	1 1			
2. Loans and Notes Receivable	ND Stad	s A	00	1.2.1. 3	0	00
3. Other Investments Savings Donds @ tace Value (Stole @ 4. Other Assets. Office equip, Computer, laptop, Printer	\$100.00	672	.50	10	72	50
4. Other Assets of the coup, compared, inpropriet	.9	\$21 951	65	. 22	562	14
5. TOTAL ASSETS (Add lines 1 through 4)	5	3 QL 1 1 1		3 00	, 0 00	
LIABILITIES 6	Ø	\$		5		
7.	3					
8. TOTAL LIABILITIES	3	\$		\$		
9. NET ASSETS (Line 5 less line 8)	7	\$ 21,951	65	5 20	2.582	14
	1	DIODUDCEMENTO				
RECEIPTS s c A-Money on Hand and in Banks, 3-3, 0, 9, 2, 279 15		DISBURSEMENTS		\$		¢
last report quarter ending 3-3, 2019 21,219 15	G-Fees and	d Dues remitted to Natio	nal Divisio	on		-
B-Receipts from Dues	H-Fees and	d Dues remitted to System	n Div. or F	ed.	450	0.0
C-(a) Receipts from Initiation Fees	I -(a) Payr	nents to Officers (Over-S	ch #1)	L L	350	00
(b) Receipts from Special Assessments	(b) Payr	nents to Employes (Over	<u>-Sch #1)</u>	Ś	0	00
D-Cash received from National Division	J -Taxes (I	Property, Railroad Ret.,	Withholdin	g)		0.0
E-Cash received from Sys. Div. or Fed.	K - Local Lo	odge Expense, General	tamps,	Cards s	48	00
F-Other Receipts FA-Interest 0 49	L – Contrib	utions (Over-Sch #2).	d Cros	5 3	100	00
FB- All other deposits	M-Other D	Disbursements	11 1911	ng =		
to lodge.	1000	prizes tlow	ers, la	ptop a	0	00
* Raffle * No weapons	Holida	in party, pi	chic			
 Applies a degle state of each track and applies a degle state. 	printe	r CD pena	lty		1	
	N-Money	on Hand and in Banks, ending	10-20	10	A1 000	64
Total Receipts (Add lines A through F)					1 1101	104
		sbursements (Add lines (A		62,401	04
NOTE-TOTAL RECEIPTS MUST E			HIW	0	arch	
No. Through No. No. Through No.		AUDITING COM	MITTEE'S	STATEME	NT	
N D NI E		ndersigned members of ally examined and che				
	verified the	funds, bonds and lodge ur best knowledge and be	property an			
I hereby affirm that this Audit Report shows a true and correct record of the						
funds, bonds and property of this lodge.	Quali	+ Committe	0			
(Signature of Local Lodge Secretary - Treasurer)	rical	1 Committe	e		•	
(Street Address)	Dont	hold audit	up,	waiti	ng tor	
	Contra	littee appro	Ual		•	
(City) (State) (Zip Code No.)	Contin	intre appro	val.			
Telephone No. Area Code () This report must be made out in triplicate: Original to	ll be sent to N	ational Division Secretar	v-Treasure	r dunlicate	to System Of	fice
and third copy	retained with	Local Lodge Records.			a right a	ince,
BE SURE TO HAVE BANK BAL	ANCE CERTI	FIED ON OTHER SID	E OF TH	IS FORM.		
Form F-32 500 4/05 ADD / Subtract Asset	5,04	nce equipt	nent	1 1 1 1		
(Printed in U.S.A.)	Ham	bunt				(OVER)
0 (1) 49 T	Lin					16

Form F-32, Line by Line

Assets and Liabilities

Line 1 – Money on Hand and in banks:

Check your bank statements and Cash Record Book

Line 2 – Loans and Notes Receivable

Most likely blank for your Lodge. Lodges don't loan out money.

Line 3 – Other Investments

If your Lodge has bonds or stocks, list them here. You can store the bond notes with National Division, for extra security, if your Lodge chooses.

Line 4 – Other Assets

If your Lodge has equipment like a laptop, printer, or other Lodge-held property (not personally owned), list its value here. When in doubt, call your Field Auditors for help!

Line 5 – Total Assets

Add line 1 thorough 4. Very often, this will also match your entry for Line 9.

Lines 6 through 8 are not usually used at the local Lodge level. Liabilities would include leases, mortgages, or loans the

Lodge has taken out.

Line 9 – Net Assets

Should match Line 5, since Lodges don't carry financial liabilities. If your Lodge has outstanding loans or similar issues, contact our Secretary-Treasurer's Department for assistance!

Note: For each Line you will have **two** entries, one for the first month of the Fiscal Quarter you are reporting, and one for the last month of that Fiscal Quarter. Your "Quarter Beginning" entry for Line 1 should match the "carry over" from the last fiscal quarter, also shown on Line A of Receipts.

Form F-32, Line by Line

Receipts

Line A – Money on Hand and in banks, last quarter:

This should be a carry-over entry you can find from your last completed F-32 (from that Quarter's Line N), and will also be your Line 1 for the "Quarter Beginning." It's simply a statement of what money you have in the bank.

Line B – Receipts from Dues

Lodges generally do not receive dues payments from members anymore, since these are handled through a check-off or through your System Division or Federation. If a member wants to remit dues to you, reach out to your General Chairperson or the Secretary-Treasurer's Department for assistance.

Line C – (a) Receipts from Initiation Fees & (b) Receipts from Special Assessments

These are also handled by your System Division, Federation, or National Division through dues check-off.

Line D – Cash received from National Division

This is where you would enter the amount of money your Lodge received from National Division through the dues check-off refund. If you have not received one for this quarter, contact the Secretary-Treasurer's Department for guidance.

Line E – Cash received from Sys. Div. or Fed.

If this occurs, you would enter any amount received here. This line may not often get used.

Line F – Other Receipts

It's helpful to break this up into two parts. "FA" would allow you to note any interest you received from your bank accounts. "FB" would allow you to list any other deposits not accounted for otherwise, from fundraisers or similar.

Total Receipts (Add lines A through F)

Straightforward entry summing the above entries.

Form F-32, Line by Line

Disbursements

Line G – Fees and Dues remitted to National Division and Line H – Fees and Dues remitted to System Div. or Fed.

> Most, if not all, Lodges no longer receive dues directly from their members. This is handled at higher levels in our union. If a member does want to pay your any outstanding dues or fees, contact your General Chairperson or Secretary-Treasurer's Department for guidance.

Line I – Payments to (a) Officers and (b) Employes

Lodges should generally not pay any salary or compensation to members in cash, since there are tax and withholding requirements. National Division can assist you with those. This line may be used to reimburse a member or officer who used their own money to purchase refreshments, supplies, or something similar, if needed. Receipts should be provided for this. When in doubt, use Form ES-1 and ES-1a to record reimbursements like this.

Line J – Taxes (Property, Railroad Ret., Withholding)

National Division can assist you in navigating any tax or withholding requirements your Lodge may have, especially if you pay a salary or other compensation to your officers or members. Contact our S/T Department for help.

Line K – Local Lodge Expense, General

This is where your S/T can add the total spent for supplies, cards, stamps, or other things needed to conduct Lodge business. These don't need Lodge approval within the minutes. Receipts should be kept, however.

Line L - Contributions

If your Lodge donated to a cause, event, or organization, list that here. The approval for this should also be in the Lodge minutes.

Form F-32, Line by Line

Disbursements (continued)

Line M – Other Disbursements

Wherever your Lodge decided to make a purchase outside usual supplies, list it here. Things like door prizes, refreshments, equipment, or other expenses should go in this spot. Make sure that each expense has an approval recorded within your Lodge's minutes.

Line N – Money on Hand and in Banks, quarter ending insert month This entry should match the amount you found in your bank statement for that month, which you also listed in Line 1 (Quarter Ending) of Assets and Liabilities. Find this information on your monthly bank statement.

Total Disbursements (Add lines G through N)

This should match your total receipts for the same time period.

Wait, what?!

Yeah! By accounting for the carryover in your accounts from your last quarterly report (Line A and Line 1), and based off a correct accounting of the money that went out or stayed in the account (Line N and Line 1), you should end up with receipts and disbursements matching up for a zero balance.

If your Total Receipts and Total Disbursements don't match, your books aren't balanced! There's some missing information you need to track down! Check your statements for all your accounts (including interest), any receipts, your Lodge minutes, or the reports you receive from National Division. *If you can't find the missing information, call your BMWED Field Auditors!*

Form F-32, Line by Line

Other Fields in Form F-32

UNUSED OFFICIAL DUES RECEIPTS ON HAND

Lodges are generally not in the business of receiving dues payments, or issuing dues receipts, anymore. While not impossible, this work is now done at your System Division, Federation, or our National Division level.

Simply write NONE through these spaces.

Auditing Committee's Statement

The three members of your Auditing Committee have a space to sign their names after reviewing the report and confirming it's accurate.

If your Auditing Committee is unavailable by the time this report is due, don't wait on their signatures to send it to National Division. You can present this report for review and approval at your next Lodge meeting, as part of the Secretary-Treasurer's report.

Page 2 Fields (back page of Form F-32)

Bank Certification of Balance and Reconciliation of Bank Accounts

While this space is available if needed, your three bank statements do the work this space was made to handle. Simply adding copies of you bank statements to your Quarterly Audit Report will replace the need to fill this out.

Sch #1

You can detail payments you made to Lodge officers or members here.

Sch #2

You can detail contributions you made to other organizations here.

Form F-32, Other Notes

- If you purchased new equipment (say, a laptop) or got rid of old equipment (say, a typewriter), list those changes at the bottom of Page 1 (see the example), also listing their value and a + or – to indicate whether this asset was added or removed.
- While it's not necessary, if you add copies of your bank statements, receipts, or Lodge minutes records detailing purchase or expense motions and votes, these can be compiled with your Quarterly Audit Reports at National Division to assist in conducting internal BMWED Audits and assisting our National Division team in completing required Department of Labor reports on your Lodge's behalf.

Save time, stress, and confusion later by making copies of these records and adding them to your Quarterly Audit Report!

- Send one copy of your Quarterly Audit Report (with copies of all necessary statements or records) to National Division.
- Send one copy of your Quarterly Audit Report to your System Division or Federation.
- Keep one copy of your Quarterly Audit Report in your Lodge records.
- At the next meeting following your completion of the Quarterly Audit Report, make it available for your members' review.

By completing your Quarterly Audit Reports and submitting them on time, you are automatically complying with many of your responsibilities as a Lodge! Good Work!

Lodge Accounts

Bank Accounts

If you are newly elected to your office, you will need to work with the departing officers to change signatories on your Lodge's bank accounts. Each account should have two (2) signatories, most likely your Lodge President and your Lodge Secretary-Treasurer. This ensures that your Lodge can access your funds and records in case one officer is unavailable.

Lodges are encouraged to set up their bank accounts for Direct Deposit with National Division for the dues refund payments that come from monthly dues check-off of the Lodge's members. This can save time and hassle for your Lodge Secretary-Treasurer, who won't have to deposit paper checks.

If your Lodge's checking account offers a debit card, Lodges are encouraged to use these options for making payments. Checks are also valid, as long as you maintain good records with a check register, voided checks, or check stubs.

If you need to open a new account with a bank, reach out to the National Division Secretary-Treasurer's office for assistance. Federal law requires your Lodge to list a tax identification number for a new account. National Division can supply you with that information, as well as a letter of introduction to the bank regarding your Lodge's account.



Lodge Account with National Division

Your Lodge has an account with National Division, where dues remittances payable to the Lodge are kept until they can be paid out to your Lodge. If you are behind on Quarterly Audit Reports or having up-to-date records of your Lodge's officers on file, National Division will hold back your Lodge's dues refunds until you are up to date.





BMWED Audits



Your Lodge will be audited by our union from time to time. This work is done by our **BMWED Field Auditors**, who are here to help you stay in good shape financially.

If you receive a letter in the mail from National Division indicating that your Lodge will be audited, it's not because you are suspected of doing something wrong or are in trouble at all. Audits happen at all levels of our union and are a useful tool to ensure we are meeting our legal and regulatory obligations.

Think of a BMWED Audit as a chance to double-check the work you're doing and a chance to get a better understanding of how your work fits in with our overall business as a union!

If you've been adding copies of bank statements, receipts, and Lodge minutes to your Quarterly Audit Reports when you send them to National Division, our Field Auditors may already have almost everything they need to complete your Lodge's Audit! They'll reach out if they need further information or clarification on any particular item.

LM Reports or DOL Audits

LM Reports

The Labor-Management Reporting and Disclosure Act (LMRDA) requires each labor organization to file an appropriate financial report. These are referred to as "LM Reports."

The great news is that your BMWED Field Auditors can file these required government reports on your Lodge's behalf! If you keep up with your Quarterly Audit Reports and provide the additional information (statements, receipts, etc.), our Field Auditors have what they need to complete and file your Lodge's appropriate LM Report (likely and LM-3 or LM-4, depending on your Lodge's size and yearly receipts).



DOL Audits

The Department of Labor's *Office of Labor-Management Standards* (*OLMS*) conducts Compliance audits of all unions, like ours, covered under LMRDA. These audits ensure unions are within regulatory and legal requirements, investigate potential issues.

Getting selected for a Compliance audit does not necessarily mean your Lodge is under additional scrutiny or there's something wrong.

If you receive notice from the Department of Labor that your Lodge has been selected for a Compliance audit, reach out to your General Chairperson and your National Division Secretary-Treasurer's Department for support and assistance. Again, getting your Quarterly Audit Reports submitted accurately and on time will help ensure any DOL Audit proceeds smoothly, but know that you have help on your side to meet your Lodge's legal obligations!

Lodge Financial Records

BROTHERHOOD OF MAINTENANCE OF WAY EMPLOYES
CASH RECORD
SUBORDINATE LODGE No.
OR THE PERIOD
NSTRUCTION5:
 Use one double page for each month so that when this pad is open, the cash received during the sorth will appear on the left and the cash paid out during the same month will appear on the right.
2. CASH RECEIVED
(a) On first line show cash on hand at beginning of month, including bank balance and any undeposited funds you may have on hand.
(b) Show, by items, money received from any source, from whom and what fee, except that fees and dues collected may be entered in groups, showing in each entry how many receipts are accounted
for, the numbers of same, extra months collected for on such receipts (all payments of more than one month's dues) and fees collected.
(c) Total up this page at end of month and enter the total in the space provided.
3. CASH PAID OUT
(a) List each check, include name of payee and reason for issuing check.
(b) Enter the number of each check in the column provided for check numbers.
(c) Enter at end of month, on last line, the cash on hand, including bank balance and any unde- posited funds you may have on hand.
(d) Total the page and enter in the space provided.
 The totals of the "Received" page and the "Paid Out' page should agree exactly. If there is any ifference, thesh back to find your mistake and correct it.
5. Start the next month by ensering on the first line of the next "Received" page the amount of money on hand as shown on the last line of the preceding "Paid Out" page.
6. Keep the sample cash record, with model entries, handy for your guidance in properly posting this important record.
7. When you have reached the end of this pad, start a new one by ensuring on the first "Received" page
he amount of each on hand at the close of the previous month as shown on the last line of the last "Paid Dur" page on this pad.
8. After you have finished using this cash record and have started using a new one, don't throw this
away but carefully preserve it for future reference. <u>It is an important permanent record of your lodge</u> accounts.
- (11/82) (Network in U.S.A.)

Cash Record book

A Lodge Cash Record Book is a straightforward tool to help you keep accurate, accessible information on the money your Lodge receives and pays out. It's a ledger book, with places to describe the transaction and indicate what Item it would be reported under on the Quarterly Audit Report.

You can get a physical Cash Record book by reaching out to National Division or using your Member Access on bmwe.org to Order Supplies.

Quarterly Refunds & Detail Reports

National Division maintains a Lodge account for your Lodge, where dues money is kept until it's refunded to your Lodge via check or direct deposit. If there are expenses that need to come out of your Lodge's account, for member reimbursement, bond premiums, or similar, National Division will also debit your account. Your Lodge will receive Detail Reports on the status of your Lodge's National Division account, so you understand what Lodge funds are being held there and what transactions, if any, have occurred.

Quarterly refunds are scheduled to go out to Lodges in January, April, July, and October. If you have not received a Lodge refund, it is likely that your Quarterly Audit Reports are out of date or there is some other issue. Reach out to our Secretary-Treasurer's Department to learn the issue and how to resolve it so your Lodge can access your funds.

How Long Do I Keep Financial Records?

Records to keep forever

Your Lodge's minutes are the most important record to maintain. This is the official record of everything your Lodge does together, including when you make financial decisions.

Election records for your Lodge, including Form F-53, must also be kept permanently.

If your Lodge has copies of its LM-1 Information Form from the Department of Labor, or other government identifying or authorization documents (tax IDs, SS-4 Forms, etc.) these should be kept permanently, too. You may be able to send these to National Division, to be kept in our union's vault there, if needed.

Records you must keep for 7 years

Some of your Lodge's records are important to have handy in case of an audit or to maintain continuity, but you don't need to keep them forever. After 7 years, you can shred and dispose of:

- Financial report submission forms like the LM-2, IRS tax forms like the W-2 or W-4, and similar.
- Banks statements.
- Cancelled checks and receipts.
- Correspondence (letters, bulletins, advisories, etc.)
- Quarterly Audit Reports
- Any remittance reports or duplicate copies of dues receipts your Lodge has on file.



When in doubt, ask!

Paying BMWED Members

Avoid the Hassle! Let National Division Help You!

Compensation – As a BMWED Lodge officer, you likely do not have time to navigate all the obligations regarding taxes, withholding, or other issues that come with a decision to pay money to your members or other officers. While it's your Lodges decision whether you want to compensate anyone for work they've done for your Lodge, know that doing so comes with legal obligations for tax withholding and reporting. Something as simple as an expense allowance is legally considered compensation, subject to RRB withholding, tax reporting, and record keeping!

Instead of processing this all yourself, using *Form ES-1* to handle any compensation or reimbursement will allow our expert team at National Division to handle the withholding and tax issues for your Lodge! The money would be debited from your Lodge's Nat. Div. account, with the necessary taxes and withholding deducted from payment sent to the member by check from our Nat. Div. headquarters. Any member compensated this way should have their IRS W-4 on file with National Division.

If you choose to compensate your member directly from your Lodge's local account, you should complete *Form F-5* and reach out to National Division for guidance on withholding and taxes. It's a safer bet to use an ES-1 instead!

Reimbursement for supplies, beverages, etc. – If a

member bought donuts for the Lodge meeting, covered an unexpected expense like a package mailed out, or something similar, get the receipt! If you reimburse your member for this sort of noncompensation expense, it's vital to have a record of the purchase for your Lodge's records or Quarterly Audit Report. Let them know that, if they have no receipt for the donuts, they just donated them to the Lodge.

Again - When in doubt, ask!

Using Form ES-1 (Example)

Name Address City Stat	Name Javiet Q Trackman Address 1640 Riverside Drive cus state Hill Valley, CA	Zin Code 01005	ST/	STATEMENT OF EXPENSES AND SALARY	OF EXPI	ENSES A	ND SALAI			Aber and Col	Member Grand Continental Sys. Div.	al Sys.	Div.		
Socia		(M-4)	Month/Yr:		November 2023	er 21	023	}	2	2	1444	Mile	Mileage Rate:	\$0.655	- Per Mile
	AT	PURPOSE	2	Miles/\$ Amt.	PARKING	TOLLS	TRANS- PORTATION	TAXI FARE BA	BAGGAGE h	HOTEL AND MEALS TE	POSTAGE AND TELEPHONE E	AUTO EXPENSE G	HOTEL GRATUITIES		DAILY TOTAL
-															
2				_					-						
~ ~															
τ τ	LAX to STL	Round-Trip Flight. Taxi to hotel		20.06			342 00 54 11	54.11	4	1434		╈		4	43141
9	St, Louis, MO	BWWED Officer Training						-	100	132.65					132.62
2	St. Louis, MO	BMWED Officer Training							121	129.43				12	129.43
80	St. Louis, MO	BMWED Officer Training							11.	112.07				11	112.07
6	St. Louis, MO	BMWED Officer Training							14	141.62				12	141.62
10		BMWED Officer Training	32	20.96			-	52.10	13.	133.36				2	206.42
11															
12															
13															
14															
15															
16															
17															
18													_		
19															
20															
21															
22															
23															
24															
25															
26															
27															
28															
29															
8															
3			+					+	+	┥		†	+	+	
TOTAL	Receipts Attached		64	41.92			342.00 106.21	106.21	り た	763.47	artify the infe	rmation on	.47 [1153.57	11 P	53.57
EARNINGS	NGS 44 6.0.2	000777			Office	Office Use Only	ſ								
Dates wo	ked from: 7 (Charge to:	ö				I	R		X	pag	hall	
`	days worked @ \$ per day = total	eeuungs segurus		Grand Lodge System	dge							Signature	ture		
				Lodge					App	Approval					

Using Form ES-1

The ES-1 Statement of Expenses and Salary

This form helps all levels of our union accurately account for how money is spent to compensate or reimburse our members for any expenses they incur while doing union work.

Looking at the example to the left, here are some important things to remember about using and ES-1:

- There should be *three (3) copies* of a completed ES-1 when you member completes it!
 - One copy should stay with the member.
 - One copy should go to National Division for processing, and
 - One copy should go to your System Division or Federation (or, in some cases, your Lodge) for approval and recordkeeping.
- While there is a space for adding a Social Security Number, if the member has their IRS W-4 on file with National Division (which they will need to do for proper withholding), this is not necessary for this form.
 - If this is the first time your member is getting paid or reimbursed by National Division, have them send a completed W-4 along with their ES-1!
- Not all fields will be filled in, and the rows match up to calendar dates.
- Wages, if reimbursed, are listed at the lower left by days paid. Unless your Lodge pays a set daily rate for union business, your member can multiply their hourly rate by regular scheduled work hours to get a daily rate.
- RECEIPTS SHOULD ALWAYS GO WITH THE ES-1!

Spending Lodge Money

Article XVIII, Section 7 of our BMWED Bylaws lays out how Lodges can use or invest their Lodge funds. If you haven't read this section, do so before making decisions about how to spend your Lodge's money!

Basically, your Lodge can use your funds in any way you determine will benefit your members or our union. However, you have to be good stewards of your Lodge funds to ensure that you can meet all your financial obligations.

Lodge funds can never be used to pay off fines assessed against an individual member or officer. Lodges should never get into contracts with any person, officer, or agency that depletes their Lodge funds to the point of going broke or getting a lien placed against the Lodge.



A member of BMWED Lodge 1320 at an action in November 2022

When in doubt, ask!


Outside of your usual costs of doing Lodge business, mainly postage and supply costs, any money spent by the Lodge should have an approval for that expense recorded in the Lodge minutes. Indicate who made the motion for the expense or purchase, who seconded, and the vote results. This is important to keep all your Lodge members informed, stay transparent, and ensure smooth sailing for any audits you have down the road.

Bottom line, your Lodge is empowered to make its own financial decisions, staying within your legal obligations and the governance of our Bylaws. Keep in mind that items like sending a Delegate to our BMWED Convention or supporting union actions, training, or events will take precedence over buying jackets or meals for members. Good stewardship and discretion will allow you to do all the things you want to do as a Lodge.

Other Items

Hey! What about all that other stuff in our old Secretary-Treasurer's Manual?!

The BMWED Secretary-Treasurer's Manual contained a lot of information and resources for work that, frankly, is no longer done at our Lodge level. Our Lodge officers seldom collect dues from members, send remittances to National Division, complete OLMS reports by themselves, or handle Merit Awards. If you want to learn more about this work, contact your Secretary-Treasurer's Department!



Some of the content in the old Manual can now be found in other, more task-focused tools. The material that was collected into one big binder is now located in several smaller, easier to use *Guides* like this one. You can also find resources online at *https://www.bmwe.org/library.*

Instead of trying to be an encyclopedia for Lodge business, these *Guides* are intended to be handy and accessible tools you can use right away. There will always be more to learn and teach one another, and this *Guide* will be one tool of many. The best way to learn, for many of us, is to ask questions and to get our hands on the work. Don't be afraid to reach out if you need more tools or information for your Lodge!



Notes

Lodge Bank Information:

Bank Name:		
Phone Number:		
Signatories: _		
– Notes:		
Last BMWED Lodge Au	udit:	
Last DMWED Louge Au	iuit.	
collection:	easurer Instructional Vid	
BMWED Educational Li https://www.bmw	2	
Secretary-Treasurer's https://www.bmw	•	Superior Andrews

BROTHERHOOD OF MAINTENANCE OF WAY EMPLOYES DIVISION QUARTERLY AUDIT REPORT

System Div. or Fed.___

Lodge No._

OUR LAWS REQUIRE that the President of the Lodge shall see that a correct audit of the Secretary-Treasurer's books is made by the Auditing Committee not later than thirty (30) days after the end of each quarter. If necessary, they may employ the services of a competent auditor to assist them in making such audit, the expense thereby incurred to be paid from the Local Lodge funds.

LINE ASSETS AND LIAI	BILITIES			QUARTER BEGIN	NING	QUARTER	ENDING
NO. <u>ASSETS</u>				5	s		
1. Money on Hand and in banks							
2. Loans and Notes Receivable							
3. Other Investments					<u> </u>		
4. Other Assets					<u> </u>		<u> </u>
5. TOTAL ASSETS (Add lines 1 through 4)				<u>s</u>	s		
LIABILITIES 6				5	\$		
7							
8. TOTAL LIABILITIES					s		
				5	s	·	
9. NET ASSETS (Line 5 less line 8)					و ا		
RECEIPTS	\$	¢		DISBURSEMENTS	;	\$	¢
A-Money on Hand and in Banks, last report quarter ending, 20			G-Fees and	d Dues remitted to Nation	onal Division		
B-Receipts from Dues			H – Fees and	d Dues remitted to Syste	em Div. or Fed		
C – (a) Receipts from Initiation Fees			$1 - (a)$ Pavr	nents to Officers (Over-S	Sch #1)		
(b) Receipts from Special Assessments				nents to Employes (Ove			
D – Cash received from National Division				Property, Railroad Ret.,			
E — Cash received from Sys. Div. or Fed.				odge Expense, General			
F – Other Receipts			L – Contrib	utions (Over-Sch #2)			
<u></u>			M-Other E	Disbursements			
						_	<u>_</u>
			N – Money quarter	on Hand and in Banks, ending	, 20_		
Total Receipts (Add lines A through F)			Total Di	sbursements (Add lines	G through N)		
NOTE – 7	TOTAL RECEI	PTS MUST E	QUAL TOTA	L DISBURSEMENTS.			<u>.</u>
UNUSED OFFICIAL DUES RECEIPTS	ON HAND			AUDITING COM	MITTEE'S STA	rement	
No. Through No. No.	Through	No.	We the w	indersigned members of			by office that we
			have persor	nally examined and che	ecked the accourt	its and recor	ds of this lodge
				funds, bonds and lodge ur best knowledge and b		t this Audit H	leport is true and
I hereby affirm that this Audit Report shows a true a funds, bonds and property of this lodge.	and correct rec	ord of the					
(Signature of Local Lodge Secretary - Tr	easurer)						
(Street Address)							
(City) (State)	(Zip Coc	le No.)					
Telephone No. Area Code ()				······	······································		

This report must be made out in triplicate: Original to be sent to National Division Secretary-Treasurer, duplicate to System Office, and third copy retained with Local Lodge Records.

BE SURE TO HAVE BANK BALANCE CERTIFIED ON OTHER SIDE OF THIS FORM.

It is important that, in every audit, the bank account be reconciled with the lodge records, to be sure there is no discrepancy. Where it is not convenient for the committee or the Secretary-Treasurer to call at the bank to secure the "Bank Certification of Balance," satisfactory arrangements should be made to handle this with the bank each quarter by mail.

If the funds are not on deposit in an account in the name of the Brotherhood, the opening of such an account should be promptly arranged. Compliance with this important requirement of the National Division Bylaws is insisted upon by the Bonding Company.

BANK CERTIFICATION OF BALANCE

This is to o	certify that on	(Date), 20	there was at this Bank a balance of:
		Dollars ()—Checking Account #
		Dollars ()-Savings Account #
		Dollars (_)-Certificate of Deposit #
to the credit of		Exact name of acco	ount)
City			(Name of Bank)
State		Signed:	
Date		., 20 Title	
	RECONCILI	ATION OF BAN	NK ACCOUNTS
Money in Checking Account per Ce	rtification Above		\$
LESS—Checks not yet paid by Bank			\$
Money in Checking Account per	Lodge Records		· · · · · · \$
ADD Undeposited Money on Hand.			\$
Money in Savings Account & Certifi	cates of Deposit.		\$
Money on Hand and in Banks, as sh	own in item N of this Auc	lit Report	\$

Sch #1	ITEM "I"(a)&(b)—PAYMENT TO OFFICERS AND EMPLOYES									
Name	Office Held	Salary	Expenses	Total						

Sch #2

.

ITEM "L"-CONTRIBUTIONS

Name of Organization

Form ES-1 (Expense & Salary Report)

Form ES-1 is used when the lodge desires that National Division pay salary and/or reimbursed expenses, from their Lodge account at National Division Headquarters. When National Division pays salary and/or reimbursed expenses on a lodges behalf, all tax withholding and reporting is the responsibility of the National Division.

Form ES-1 must be completed and approved by the lodge Secretary-Treasurer or President and mailed to National Division for payment. <u>National Division will only pay</u> <u>reimbursed expenses, submitted on Form ES-1, if all original receipts are attached and</u> <u>it is in conjunction with the payment of salary.</u>

When a lodge requests that National division pay salary and Expenses on their behalf, an explanation of the reason for payment must be entered on the form before payment can be made. The reason must include the location(s) that the officer or member was performing union service that day and a brief description of the type of service performed, such as attending a carrier investigation or a training seminar. Any reimbursement for mileage in excess of the amount allowable by the IRS must be submitted for on Form ES-1, so that the excess can be reported to the IRS as taxable income. The maximum mileage rate can be obtained by contacting National Division.

Instructions for completing Form ES-1 are as follows:

- 1) Enter all information requested including Month/Year of Expense and mileage rate at the top of the expense report
- 2) Enter your location next to the correct day of the month when expense occurred
- 3) Enter the amount of out of pocket expense under appropriate classification for each day
- 4) Total all expenses for each line across and enter under "Daily Total"
- 5) Total each column down to arrive at grand total
- 6) Total "Monthly Total" column across to balance to grand total
- 7) "Earnings" section applies only to individuals receiving a daily salary

Submission for payment:

- 1) Original is to be sent with **ALL** original receipts to National Division*
- 2) Send a copy to System, Lodge Sec/Treas., or Director of State Legislation Dept. as applicable
- 3) Keep a copy for personal records

*System offices must approve originals before submitting to National Division for payment

STATEMENT OF EXPENESES AND SALARY

Name										Title						
	s									System						
City, State Social Security Number										Lodge No.						—
Social			М	onth/Yr:										Milage Rate	e: \$0.	Per Mile
								TRANS-			HOTEL AND	POSTAGE AND	AUTO	HOTEL		
	AT	PURPOSE	\checkmark	Mile	s/\$ Amt.	PARKING	TOLLS	PORTATION	TAXI FARE	BAGGAGE	MEALS	TELEPHONE	EXPENSE	GRATUITIES		DAILY TOTAL
1																
2																
3																
4																
5																
6																
7																
8																
9																
10																
11																
12																
13																
14																
15																
16																
17																
18																
19																
20																
21																
22																
23																
24																
25																
26									1							
27																
28									1							
29																
30									1							
31									1							
TOTAL									1							
	00	1				0.6			1		I hereb	y certify the i	nformation	on this repor	t is true ar	nd correct.
EARNINGS Office Use Only																
				Charge to:												
days worked @ per day = total earnings \$				Grand Lodge System				Signature								

Lodge _

Approval